

Digital Public Administration infographic 2021

NETHERLANDS

## Highlights

#### **Political Communications**

In April 2020, the Dutch government published the annual update of the <u>Government Data Agenda</u>, aimed at improving quality of government data, increasing its reuse, and investing in people in order to stimulate data-driven government.

#### Governance

In July 2020, the Dutch government published proposals for strengthened governance, which underlined the need for a clearer definition of the GDI, its further development and coherent direction.

### Legislation

In July 2020, the adoption of the <u>Electronic</u> <u>Publications Act</u> (Wep) aimed at increasing the accessibility of government decisions.

#### Infrastructure

In 2020, the Dutch Association of Netherlands Municipalities revamped the rationalisation of data sharing between municipalities and other government bodies.

### Digital Public Administration indicators

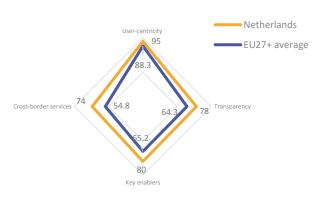
Percentage of individuals using the internet for

#### **(1)** Interacting with Downloading Obtaining Sending filled public authorities official forms information 86% 59% 81% 73% EU27 average EU27 average EU27 average EU27 average 57% 35% 48% 38%

Source: Eurostat 2020


#### eGovernment indicators

eGovernment performance across policy priorities

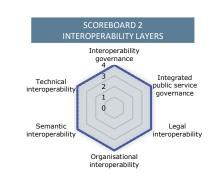


Source: eGovernment Benchmark report 2021

# State-of-Play of Interoperability



\* This is the trend evolution compared data from Eurostat in 2019.



Security and Privacy 2 Internal information sources and services Registries

Catalogues Open Data

♣Netherlands ■EU Average
Source: European Interoperability Framework Monitoring Mechanism 2020

• Netn

♦Netherlands ■EU Average